Bocconi

EVALUATION OF

THE DEGREE PROGRAM AND THE UNIVERSITY EXPERIENCE

BACHELOR IN

ECONOMICS, MANAGEMENT AND COMPUTER SCIENCE

N° QUESTIONNAIRES PROCESSED: 82

N° OF GRADUATE STUDENTS: 103

RESPONSE RATE: 79,6%



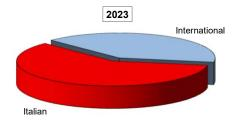
EVALUATION OF STUDENT EXPERIENCE

Bachelor of Science in Economics, Management and Computer Science

General information

School Career

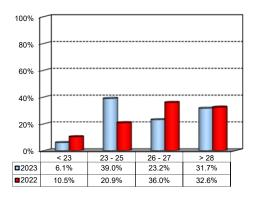
Answers		%	%
	۵.۷.	2023	2022
Italian	49	59.8%	54.7%
International	33	40.2%	45.3%
Total	82	100%	100%
NA	0		



Average mark of the exams passed:

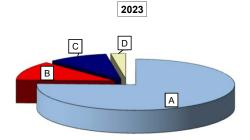
(approximate average expressed in 30/30)

Answers	۵.۷.	%
< 23	5	6.1%
23 - 25	32	39.0%
26 - 27	19	23.2%
> 28	26	31.7%
Total	82	100%
NA	0	



How many of the courses included in your curriculum did you attend regularly?

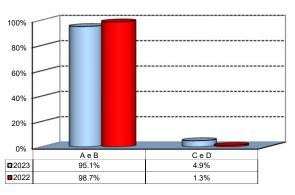
Answers		%	%
	۵.۷.	2023	2022
A - More than 75%	62	75.6%	57.6%
B - Between 50 and 75%	10	12.2%	25.9%
C - Between 25 and 50%	8	9.8%	10.6%
D - Less thanl 25%	2	2.4%	5.9%
Total	82	100%	100%
NA	0		



Infrastructure: Classrooms, Library And Facilities

1) What is your opinion about the classrooms where lessons and other teaching activities have been held?*

Answers	a.v.	%
A - Always or nearly always adequate	45	55.6%
B - Often adequate	32	39.5%
C - Rarely adequate	2	2.5%
D - Never adequate	2	2.5%
E - I did not use them	0	0.0%
Total	81	100%
NA	1	

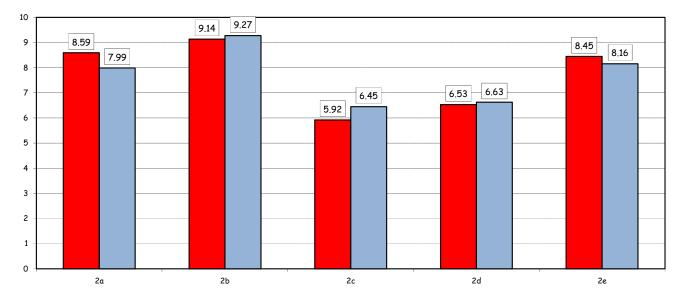


2) How would you evaluate:

	Neg	ative					Pos	itive			
Answers		1-2		3-4-5		6-7-8		9-10		Total	
item	a.v.	%	a.v.	%	۵.۷.	%	a.v.	%	a.v.	%	
 a) The adequacy of the audio and multimedia systems (e.g. instructor's computer, projectors, video players) installed in the classrooms 	1	1.2	1	1.2	32	39.5	47	58.0	81	100.0	1
 b) The cleanliness of classrooms and of other common areas on campus (corridors, halls, study rooms) 	0	0.0	0	0.0	19	23.5	62	76.5	81	100.0	1
c) The adequacy of the amount of areas/seats reserved to individual study in the University Library	11	14.9	21	28.4	27	36.5	15	20.3	74	100.0	8
d) The adequacy of the amount of areas/seats reserved to individual study in other buildings on campus	7	8.6	21	25.9	35	43.2	18	22.2	81	100.0	1
 e) The clarity and adequacy of the signage system on campus 	0	0.0	4	5.3	31	40.8	41	53.9	76	100.0	6

Over time comparison of average values

■ 2023 ■ 2022

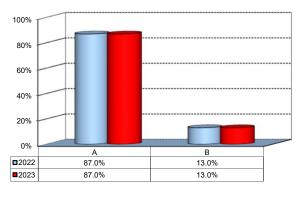


(*): the percentage shown on the graphs is calculated by excluding the responses of those who declare that they have not used the service.

Infrastructure: Classrooms, Library And Facilities

3) What is your overall opinion on the PC Labs and IT facilities provided by the University?*

Answers	۵.۷.	%
A- Adequate in number	34	43.0%
B- Inadequate in number	10	12.7%
C- Never used	35	44.3%
Total	79	100%
NA	3	

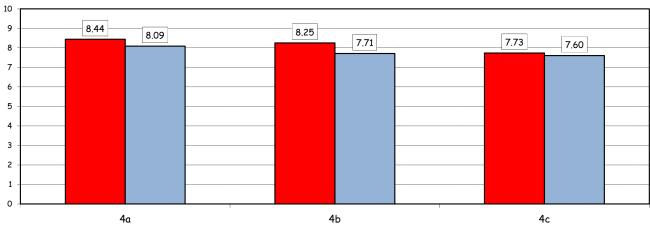


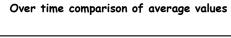
2023

2022

4) How would you evaluate:

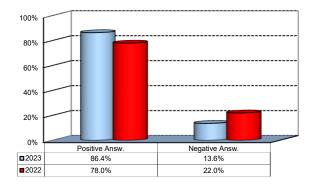
	Neg	ative					Pos	itive			
Answers	1	-2	3-	4-5	6-	7-8	9-	10	To	otal	NA
Item	a.v.	%	a.v.	%	a.v.	%	a.v.	%	a.v.	%	
 a) The availability of technical staff supporting students (Tutors) in PC Labs[^] 	0	0.0	2	5.1	16	41.0	21	53.8	39	100.0	5
b) The convenience of the PC Labs' opening hours [^]	0	0.0	3	7.5	20	50.0	17	42.5	40	100.0	4
c)T he level of accessibility and usability of the University's IT services (Internet access points, Punto Blu, Virtual Punto Blu, wireless connection)	3	3.8	5	6.3	40	50.6	31	39.2	79	100.0	3





5) What is your overall opinion on the Library's services, such as support for individual study?*

Answers	a.v.	%
A - Very Positive	22	27.8%
B - Quite positive	35	44.3%
C - Quite negative	8	10.1%
D - Very Negative	1	1.3%
E - Never used	13	16.5%
Total	79	100%
NA	3	



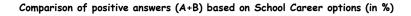
(^): Only in case of answer "A" or "B" to item no.3

(*): the percentage shown on the graphs is calculated by excluding the responses of those who declare that they have not used the service.

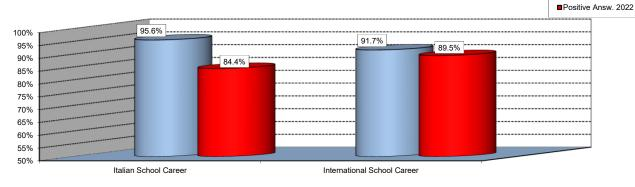
Study experience

Answers	Italian School Career		Internation	Total		
	a.v.	%	a.v.	%	a.v.	%
A - Definitely YES	30	66.7%	17	47.2%	47	57.3%
B - More YES than NO	13	28.9%	16	44.4%	29	35.4%
C - More NO than YES	3	6.7%	3	8.3%	6	7.3%
D - Definitely NO	0	0.0%	0	0.0%	0	0.0%
Total	46	102%	36	100%	82	100%
NA	0		0		0	

1) Was the knowledge acquired during secondary school adequate to undertake your Bachelor program?



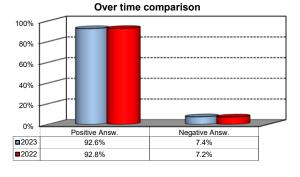
Positive Answ. 2023



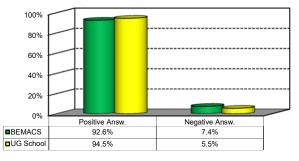
2) if you answered "More NO than YES" or "Definitely NO", indicate the subject or the subjects for which your previous knowledge was revealed to be insufficient:

	۵.۷.	%
ADVANCED MATHEMATICS AND STATISTICS	3	20.0%
ECONOMETRICS	3	20.0%
COMPUTER PROGRAMMING	3	20.0%
Other	6	40.0%
Total	15	100%

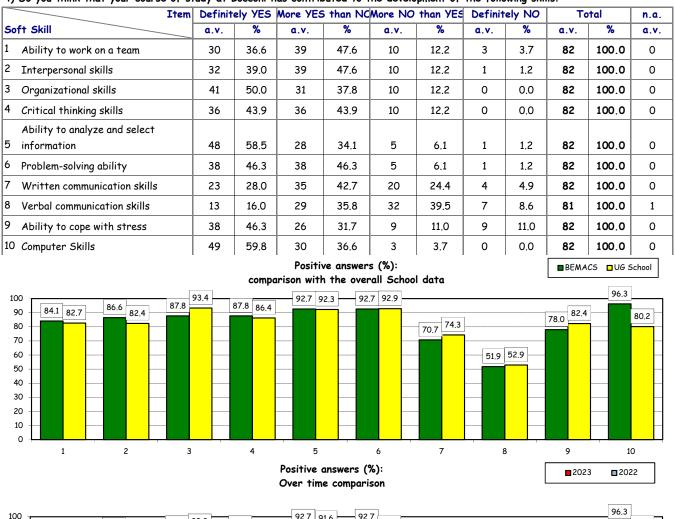
Aswers	Italian sc	hool Career	Int.nal S	chool Career	Total		
	v.a.	%	v.a.	%	v.a.	%	
A - Definitely YES	27	60.0%	22	61.1%	49	60.5%	
B - More YES than NO	17	37.8%	9	25.0%	26	32.1%	
C - More NO than YES	1	2.2%	3	8.3%	4	4.9%	
D - Definitely NO	0	0.0%	2	5.6%	2	2.5%	
Total	45	100%	36	100%	81	100%	
NA	1		0		1		



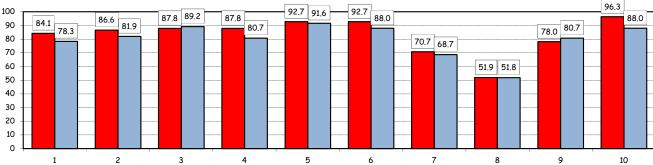
Comparison with the overall School data

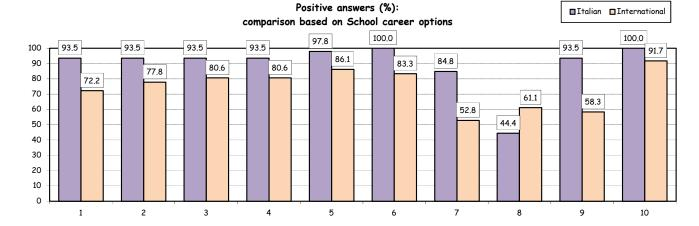


Study experience



4) Do you think that your course of study at Bocconi has contributed to the development of the following skills?

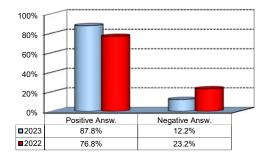




Study experience

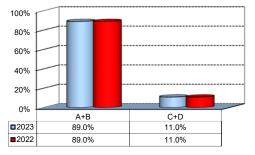
5)Do you think that the courses in your curriculum were adequately coordinated with each other?

	a.v.	%
A - Definitely YES	25	30.5%
B - More YES than NO	47	57.3%
C - More NO than YES	7	8.5%
D - Definitely NO	3	3.7%
Total	82	100%
NA	0	



6) Do you think that the overall study load was compatible with the length of the program?

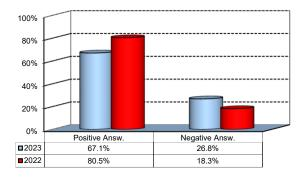
۵.۷.	%
32	39.0%
41	50.0%
8	9.8%
1	1.2%
82	100%
0	
	32 41 8 1 82



Final Report

1) Do you think that the supervision and assistance for preparing for your final report (internship report, final paper or other) were adequate?

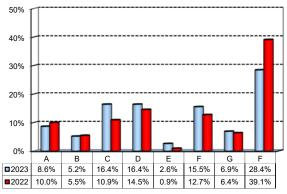
	a.v.	%
A - Definitely YES	27	32.9%
B - More YES than NO	28	34.1%
C - More NO than YES	15	18.3%
D - Definitely NO	7	8.5%
E - Supervision was not expected	5	6.1%
Total	82	100%
NA	0	



Extracurricular Activities

1) Which of the following extracurricular activities did you attend during the Bachelor Program? (multiple answers admitted)

	a.v.	%
A - Interdisciplinary courses ("Sapere a tutto campo")	10	8.6%
B - Counseling and Self-Empowerment courses (CSE)	6	5.2%
C - Cultural Activities	19	16.4%
D - Sport activities	19	16.4%
E - Wellbeing courses	3	2.6%
F -IT Education Center courses (ITEC)	18	15.5%
G - Language Center courses	8	6.9%
H - None	33	28.4%
Total	116	100%
NA	0	

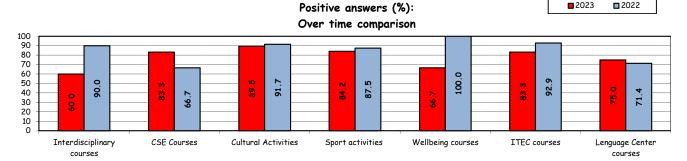


2023

2022

2) Do you think that the activities you took part in contributed to your cultural/educational enrichment?

	Definit	ely YES	More YES	5 than NC	More NO	than YES	Definit	ely NO	To	otal	NA
	a.v.	%	a.v.	%	a.v.	%	a.v.	%	a.v.	%	a.v.
A - Interdisciplinary courses	1	10.0	5	50.0	4	40.0	0	0.0	10	100.0	0
B - CSE courses	3	50.0	2	33.3	1	16.7	0	0.0	6	100.0	0
C - Cultural Activities	6	31.6	11	57.9	2	10.5	0	0.0	19	100.0	0
D - Sport activities	12	63.2	4	21.1	3	15.8	0	0.0	19	100.0	0
E - Wellbeing courses	2	66.7	0	0.0	1	33.3	0	0.0	3	100.0	0
F - ITEC courses	5	27.8	10	55.6	3	16.7	0	0.0	18	100.0	0
G - Language Center courses	4	50.0	2	25.0	0	0.0	2	25.0	8	100.0	0



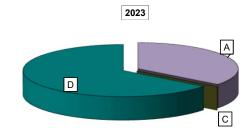
How would you evaluate:	Neg	ative					Pos	itive														
Answers	1	-2	3-	4-5	6-	7-8	9.	-10	Тс	otal	NA											
Item	a.v.	%	a.v.	%	a.v.	%	a.v.	%	a.v.	%												
3a) The range of and interest in	1	2.0	3	6.1	26	53.1	19	38.8	49	100.0	0											
the programmes offered	1	2.0	3	0.1	20	55.1	19	30.0	49	100.0	0											
3b) The support you received	4	0 E	8	17.0	28	59.6	7	14.0	47	100.0	2											
from the Campus Life Office	4	4	8.5	8	17.0	28	59.0	/	14.9	4/	100.0	2										
3c) The support you received	1	1	1	1	1	1	1	1	1	1	1	1				10	(0 F		05.0		100.0	-
from ITEC													1	1	1	1	1 6.3	1	6.3	10	62.5	4
3d) The support you received		10 5	_		_					100.0	_											
from Language Center	1 12.5	1 12.5	1 12.5	0	0.0	3	37.5	4	50.0	8	100.0	0										
3e) The support you received	•						•		10	100.0												
from Bocconi Sport Teams	2	11.1	1.1 2	11.1	6	33.3	33.3 8	44.4	18 10	100.0	1											

Over time comparison of average values 2023 2022 10 9 8 7 6 5 4 3 2 1 8.18 7.82 7.86 7.75 7.57 7.56 7.28 7.25 7.21 6.66 3d Зa 3b 3c 3e

Experience Of Studying Abroad

1) Type of experience:

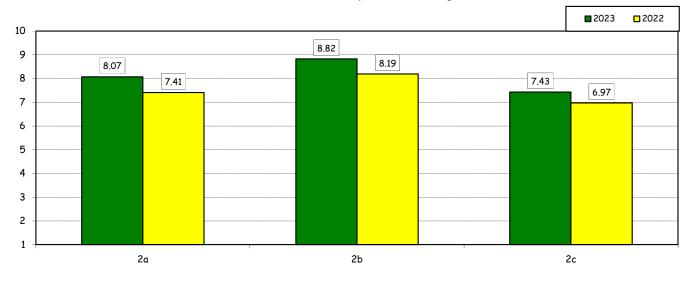
Answers		%	%
	a.v.	2023	2022
A - Exchange Programme	29	35.4%	39.0%
B - Double Degree	0	0.0%	0.0%
C - Free-Mover	0	0.0%	4.9%
D - None	53	64.6%	56.1%
Total	82	100%	100%
NA	0		



How would you evaluate:

(only A or B answers to item no.1)

	Neg	ative					Pos	itive			
Answers	1	-2	3-	4-5	6-	7-8	9-	10	Тс	otal	N.A.
Item	a.v.	%	۵.۷.	%	۵.۷.	%	۵.۷.	%	۵.۷.	%	a.v.
2a) Quality and completeness of information provided (emails, brochures, International Relations Service web page, meetings)	0	0.0	3	10.7	10	35.7	15	53.6	28	100.0	1
2b) The variety of programs offered.	0	0.0	0	0.0	13	46.4	15	53.6	28	100.0	1
2c) The support you received from Bocconi before, during and after the experience abroad.	0	0.0	3	10.7	15	53.6	10	35.7	28	100.0	1

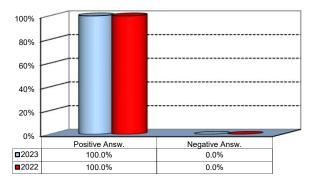


Over time comparison of average values

Experience Of Studying Abroad

3) Would you positively evaluate this experience?

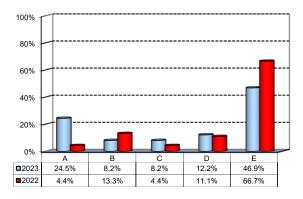
Answers	a.v.	%
A - Definitely YES	18	64.3%
B - More YES than NO	10	35.7%
C - More NO than YES	0	0.0%
D - Definitely NO	0	0.0%
Total	28	100%
NA	1	



(In case of answer "D" to item no.1)

4) Please indicate why you did not attend a period of study abroad (select all relevant reasons):

Answers	a.v.	%
A-Lack of interest in this kind of experience	12	24.5%
B-Absence of the requirements needed for participation		
in the program selected	4	8.2%
C-Rejection of your application	4	8.2%
D-Lack of time during the period of study	6	12.2%
E-Other (personal, family, organizational reasons, etc.)	23	46.9%
Total	49	100%
NA	4	



Internship Activities

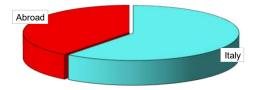
1) Did you attend an internship recognized by the Bachelor program?

	a.v.	2023	2022
YES	48	58.5%	66.3%
NO	34	41.5%	33.7%
Total	82	100%	100%
NA	0		



2) Where did you do the internship recognised by the Bachelor Program?

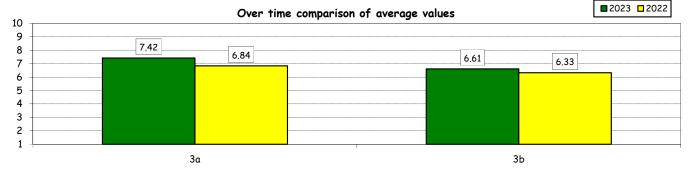
	۵.۷.	2023	2022
Italy	29	60.4%	59.6%
Abroad	19	39.6%	40.4%
Total	48	100%	100%
NA	0		



How would you evaluate:

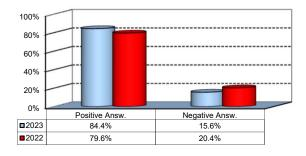
(In case of aswer "A" to item no.2)

	Neg	ative					Posi	tive			
Answers	1	-2	3-4	4-5	6-1	7-8	9-	10	To	tal	N.A.
Item	a.v.	%	a.v.	%	a.v.	%	a.v.	%	a.v.	%	a.v.
3a) The number and variety of opportunities offered	1	3.2	3	9.7	16	51.6	11	35.5	31	100.0	17
3b) The support you received from Bocconi	2	6.5	10	32.3	9	29.0	10	32.3	31	100.0	17



4) Would you positively evaluate this experience?

	a.v.	%
A - Definitely YES	13	40.6%
B - More YES than NO	14	43.8%
C - More NO than YES	4	12.5%
D - Definitely NO	1	3.1%
Total	32	100%
NA	16	

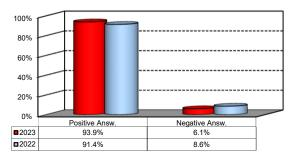


General satisfaction and short-term plans

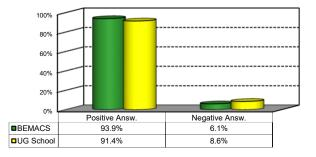
Answers	Italian So	chool career	Int.nal Sc	hool Career	Total		
	a.v.	%	a.v.	%	a.v.	%	
A - Definitely YES	31	67.4%	17	47.2%	48	58.5%	
B - More YES than NO	14	30.4%	15	41.7%	29	35.4%	
C - More NO than YES	1	2.2%	3	8.3%	4	4.9%	
D - Definitely NO	0	0.0%	1	2.8%	1	1.2%	
Total	46	100%	36	100%	82	100%	
NA	0		0		0		

1) Are you satisfied overall with the study program you attended?

Over time comparison

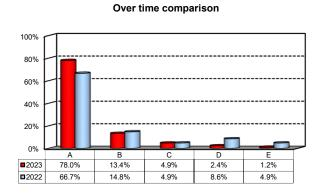


Comparison with the overall School data

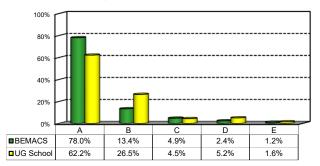


2a) If you could go back in time, would you enroll in the University again?

Answers	Italian So	chool career	Int.nal S	chool Career	Т	otal
	a.v.	%	a.v.	%	a.v.	%
A - YES, in the same Program at this University	37	80.4%	27	75.0%	64	78.0%
B - YES, in another Program at this University	7	15.2%	4	11.1%	11	13.4%
C - YES, in the same Program but at another						
University	1	2.2%	3	8.3%	4	4.9%
D - YES, in another Program at another University	1	2.2%	1	2.8%	2	2.4%
E - NO, I would not enrol in university anymore	0	0.0%	1	2.8%	1	1.2%
Total	46	100%	36	100%	82	100%
NA	0		0		0	



Comparison with the overall School data



General satisfaction and short-term plans

(In case of answer "B" to item no.2a)

2b) Which program would you enroll in at this University?

Answers	То	tal
	v.a.	%
BEMACS	0	0.0%
BIEF	4	66.7%
BIEM	0	0.0%
BIG	0	0.0%
CLEACC	0	0.0%
CLEAM	0	0.0%
CLEF	1	16.7%
CLES-BESS	0	0.0%
CLMG	0	0.0%
WBB	1	16.7%
Total	6	100%
NA	5	

(In case of aswer "B", "C", "D" or "E" to item no.2a)

2c) Why would you make a different choice?

Answers	Italian So	chool career	Int.nal S	chool Career	Total			
					2	023	2022	
	v.a.	%	v.a.	%	v.a .	%	%	
A - My interest has changed over time / I								
discovered that I have different attitudes	4	50.0%	2	25.0%	6	37.5%	55.6%	
B - The Bachelor program did not satisfy my								
expectations	4	50.0%	4	50.0%	8	50.0%	29.6%	
C- I would have preferred to attend the same								
Bachelor program but taught in English	0	0.0%	0	0.0%	0	0.0%	0.0%	
F - Other reasons	0	0.0%	2	25.0%	2	12.5%	14.8%	
Total	8	100%	8	100%	16	100%	100%	
NA	1		1		2			

F- Other reasons:

desire more rigor and better preparation (e.g. computer science)

First of all, it is easier to get into the master from outside. Secondly there is not enough information regarding the dificulty of the subject. Thirdly it is not specified the need for such high marks to get into master at own university. I had gmat 700.

General satisfaction and short-term plans

3) In the near future do you intend to:

	Italian So	chool career	Int.nal S	chool Career		Total	
					2023		2022
	a.v.	%	a.v.	%	a.v.	%	%
A- To go on with university studies at Bocconi							
(Master of Science, one-year Master of Science)	20	43.5%	9	25.0%	29	35.4%	30.9%
B-To go on with university studies at another							
Italian University	1	2.2%	1	2.8%	2	2.4%	1.2%
C- To go on with university studies abroad	21	45.7%	12	33.3%	33	40.2%	35.8%
D - To immediately look for a job	2	4.3%	3	8.3%	5	6.1%	11.1%
E - To accept a job proposal received	1	2.2%	9	25.0%	10	12.2%	14.8%
F - To continue to do the job started during this							
degree program	1	2.2%	2	5.6%	3	3.7%	6.2%
Total	46	100%	36	100%	82	100%	100%
NA	0		0		0		

4) If you intend to continue your university studies at another University (in Italy or abroad), what are the reasons for your choice? (multiple answers admitted)

	Italian Sc	hool career	Int.nal S	chool Career		Total	
					2023		2022
	a.v.	%	a.v.	%	a.v.	%	%
A - I would like to attend a more prestigious							
university	10	18.9%	4	16.0%	14	17.9%	25.9%
B - I would like to build a strong international							
curriculum	22	41.5%	7	28.0%	29	37.2%	36.2%
C- I can not bear the cost of studies (tuition fees							
and cost of living)	2	3.8%	1	4.0%	3	3.8%	1.7%
D - I can not bear the cost of studies (tuition							
fees and cost of living)	1	1.9%	1	4.0%	2	2.6%	5.2%
E- The administrative services are not							
sufficiently efficient	0	0.0%	3	12.0%	3	3.8%	3.4%
F - I think that the contents of Bocconi's MSc							
programs do not differ much from those of							
undergraduate programs	13	24.5%	4	16.0%	17	21.8%	17.2%
G - Other reasons	5	9.4%	5	20.0%	10	12.8%	10.3%
Total	53	100%	25	100%	78	100%	100%
NA	0	!	0		0		

G - Other reasons:

Bocconi failed to ofer me a place even though I have a better qualification than someone from outside, known case. I had gmat of 700 but sadly bocconi doesnt care about it

Didnt get in bocconi because they only consider the GPA... and not other things (GMAT, internships) that other universities valued. Entrare piu' in contatto e sviluppare competenze piu' indirizzate verso il mondo del lavoro, poiche' le lauree magistrali in Bocconi rimangono prettamente teoriche e focalizzate sul settore accademico.

I am currently returning to Finland to partake in the military service.

I am not satisfied with Bocconoi's offering. Other universities abroad provide a much more fulfilling experience. The lack of choice in my bachelor's was certainly one of the drivers of this, as with the extremely outdated teaching experience.

I have changed interests and Bocconi does not offer a degree in the subject I want to study

I initially wanted to apply to DSBA but since my GPA was not sufficient I was not admitted. Also, I would like to recommend that for the DSBA Master, you could implement some reserved spots for BEMACS students. Because in BEMACS it is harder to obtain a higher GPA than in other courses. DSBA should be like a continuation Master from BEMACS and I feel like by not giving reserved spots, BEMACS students don t get an equal opportunity to continue their master's studies at Bocconi.

I want a more interactive environment with engaging faculty

Il corso di laurea magistrale che frequentero' all'EPFL (Digital Humanities) ha un curriculum abbastanza unico, introvabile in Bocconi e in altre universita' europee

Non sono stato accettato per il corso a cui ero interessato in Bocconi

Spostarsi verso un corso propriamente STEM