

SURVEY ON GRADUATES SATISFACTION AT 1, 3, 5 YEARS AFTER GRADUATION - 2024 EDITION

MASTER OF SCIENCE IN FINANZA - FINANCE



QA&Accreditation Office -October 2024

Survey on graduates satisfaction at 1, 3, 5 years after graduation - 2024 Edition

(reference cohorts: 1 year - 2021-22 a.y.; 3 years - 2019-20 a.y.; 5 years - 2018-19 a.y.)

Finance

This statistical report summarizes the opinions expressed by graduates in response to satisfaction surveys conducted 1, 3 and 5 years after graduation. The data reported refer to graduates of the program in question who earned their graduate degree in the 2021-22, 2019-20 and 2017-18 a.y. respectively. The following are the results of the surveys regarding:

- satisfaction with the program and the set of knowledge and skills acquired at the end of it;
- the perception of the usefulness of the course of study for the performance of one's job;
- impressions of the contribution provided by internship and study experiences abroad (if applicable) upon entering the world of work.

General info about the respondents

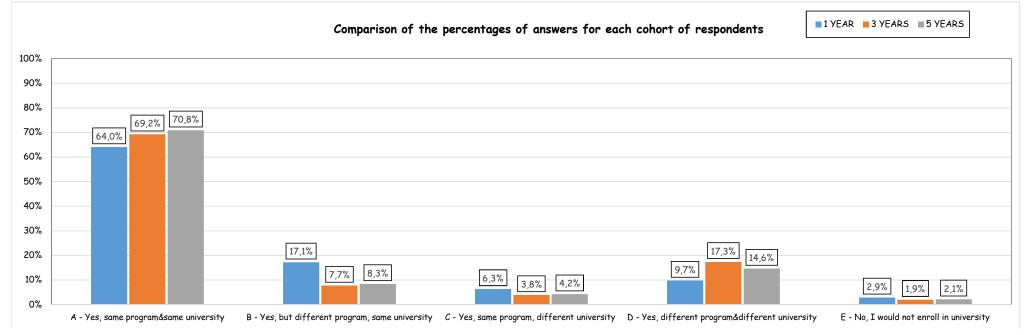
			2023 Edition		
	Respondents		Graduates	% Redemption*	% Redemption*
	a.v.	%	a.v.	%	%
1 year	176	46,3%	281	62,6%	63,2%
3 years	106	27,9%	239	44,4%	45,0%
5 years	98	25,8%	235	41,7%	37,2%
Total answers	380	100%	755	50,3%	48,4%

(*): The report includes graduates who have not continued their studies at Bocconi.

Evalution results

1) If you could go back, would you enroll in university again?

	1 year survey		3 years survey		5 years survey			Та	otal		
			2023			2023			2023		
	2024	edition	edition	2024	edition	edition	2024	edition	edition		
	a.v.	%	%	a.v.	%	%	a.v.	%	%	a.v.	%
A - Yes, in the same program and at the same university	112	64,0%	52,6%	72	69,2%	67,3%	68	70,8%	81,3%	252	67,2%
B - Yes, but in a different program at the same university	30	17,1%	20,1%	8	7,7%	15,5%	8	8,3%	8,3%	46	12,3%
C - Yes, in the same program but at a different university	11	6,3%	17,5%	4	3,8%	3,6%	4	4,2%	4,2%	19	5,1%
D - Yes, but in a different program at a different university	17	9,7%	7,1%	18	17,3%	10,9%	14	14,6%	5,2%	49	13,1%
E - No, I would not enroll in university	5	2,9%	2,6%	2	1,9%	2,7%	2	2,1%	1,0%	9	2,4%
Total answers	175	100%	100%	104	100%	100%	96	100%	100%	375	100%
NR	1			2			2			5	



2) Level of satisfaction regarding the education received for:

Answers	Definitely yes		More yes than no		More no than yes		Definitely no		Total		n.r.	
Item	a.v.	%	۵.۷.	%	a.v.	%	a.v.	%	a.v.	%		
A - Knowledge, skills and abilities for understanding topics analyzed during your study program	234	67,6	95	27,5	15	4,3	2	0,6	346	100,0	34	
B - Ability to apply theories learned during your studies "on the field"	122	35,3	134	38,7	77	22,3	13	3,8	346	100,0	34	
C - Independent judgment (in the area of issues analyzed during your study program, ability to form your own opinion and, if necessary, make independent decisions)	186	54,1	121	35,2	31	9,0	6	1,7	344	100,0	36	
D - Communication skills (both written and oral) on topics related to the program attended .	109	31,8	149	43,4	68	19,8	17	5,0	343	100,0	37	
E - Learning skills (or skills for acquiring new information and expertise by using a good study method or planning skills, etc.)	219	64,0	98	28,7	20	5,8	5	1,5	342	100,0	38	

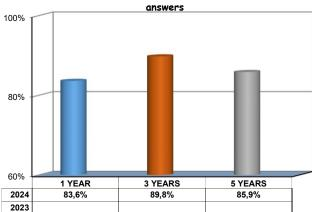
Comparison of the percentages of positive answers for each cohort of respondents (Sum of "Definitely Yes" and "More Yes than NO")

2024 Edition 1 YEAR
2023 Edition 1 YEAR
2024 Edition 3 YEARS
2023 Edition 3 YEARS
2024 Edition 5 YEARS
2023 Edition 5 YEARS



3) Do you think that your current job is consistent with your studies?

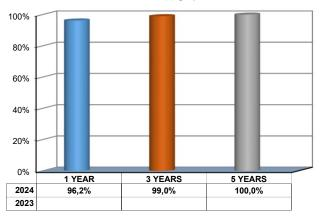
	1		3		5		Total	
	a.v.	%	a.v.	%	a.v.	%	a.v.	%
YES	133	83,6%	88	89,8%	79	85,9%	300	86,0%
NO	26	16,4%	10	10,2%	13	14,1%	49	14,0%
Total answers	159	100%	98	100%	92	100%	349	100%
NR	17		8		6		31	



4. Is your degree useful in your work?

		Years after graduation						
		1		3	5		To	tale
	a.v.	%	a.v.	%	a.v.	%	a.v.	%
A - Yes, it's a requirement by law	20	12,6%	15	15,5%	11	12,2%	46	13,3%
B - It's not required by law, but it is								
necessary	79	49,7%	44	45,4%	41	45,6%	164	47,4%
C - It's not required by law, but it's useful	54	34,0%	37	38,1%	38	42,2%	129	37,3%
D - It's not required by law and it's not								
useful in other ways	6	3,8%	1	1,0%	0	0,0%	7	2,0%
Total answers	159	100%	97	100%	90	100%	346	100%
NR	17		9		8		34	

Temporal comparison of the percentage of answers A+B+C



Temporal comparison of the percentage of positive

5) Do you use the knowledge, skills and abilities acquired at University?

	Years after graduation							
		1		3	5		Totale	
	a.v.	%	a.v.	%	a.v.	%	a.v.	%
A - Definitely yes	71	43,8%	47	48,0%	47	51,6%	165	47,0%
B - More yes than no	68	42,0%	38	38,8%	34	37,4%	140	39,9%
C - More no than yes	23	14,2%	12	12,2%	10	11,0%	45	12,8%
D - Definitely no	0	0,0%	1	1,0%	0	0,0%	1	0,3%
Total answers	162	100%	98	100%	91	100%	351	100%
NR	14		8		7		29	

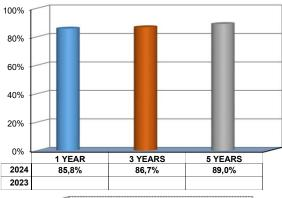
6) If you completed an internship during your study program, did the experience facilitate placement in the job market?*

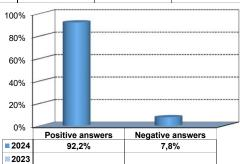
	2024	Edition	2023 Edition
	a.v.	%	%
A - Definitely yes	109	66,9%	#N/A
B - More yes than no	33	20,2%	#N/A
C - More no than yes	7	4,3%	#N/A
D - Definitely no	5	3,1%	#N/A
E - I did not complete an internship during			
my study program	9	5,5%	#N/A
Total answers	163	100%	#N/A
NR	13		

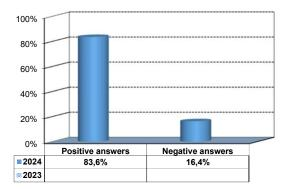
7) If you studied abroad, did the experience facilitate placement in the job market?*

	2024	2023 Edition		
	a.v.	%	%	
A - Definitely yes	55	34,6%	#N/A	
B - More yes than no	42	26,4%	#N/A	
C - More no than yes	13	8,2%	#N/A	
D - Definitely no	6	3,8%	#N/A	
E - I did not study abroad	43	27,0%	#N/A	
Total answers	159	100%	#N/A	
NR	17			

(*): The percentages shown in the histograms are calculated excluding the students who declared not to have carried out this activity.







Temporal comparison of the percentages of positive answers (Sum of "Definitely Yes" and "More Yes than NO")