

SURVEY ON GRADUATES SATISFACTION AT 1, 3, 5 YEARS AFTER GRADUATION - 2024 EDITION

MASTER OF SCIENCE IN

ECONOMICS AND MANAGEMENT OF INNOVATION AND TECHNOLOGY



(reference cohorts: 1 year - 2021-22 a.y.; 3 years - 2019-20 a.y.; 5 years - 2018-19 a.y.)

Economics and Management of Innovation and Technology

This statistical report summarizes the opinions expressed by graduates in response to satisfaction surveys conducted 1, 3 and 5 years after graduation. The data reported refer to graduates of the program in question who earned their graduate degree in the 2021-22, 2019-20 and 2017-18 a.y. respectively. The following are the results of the surveys regarding:

- satisfaction with the program and the set of knowledge and skills acquired at the end of it;
- the perception of the usefulness of the course of study for the performance of one's job;
- impressions of the contribution provided by internship and study experiences abroad (if applicable) upon entering the world of work.

General info about the respondents

			2023 Edition		
	Respondents		Graduates % Redemption*		% Redemption*
	a.v.	%	a.v.	%	%
1 year	64	40,3%	97	66,0%	67,8%
3 years	47	29,6%	105	44,8%	57,1%
5 years	48	30,2%	101	47,5%	38,3%
Total answers	159	100%	303	52,5%	56,1%

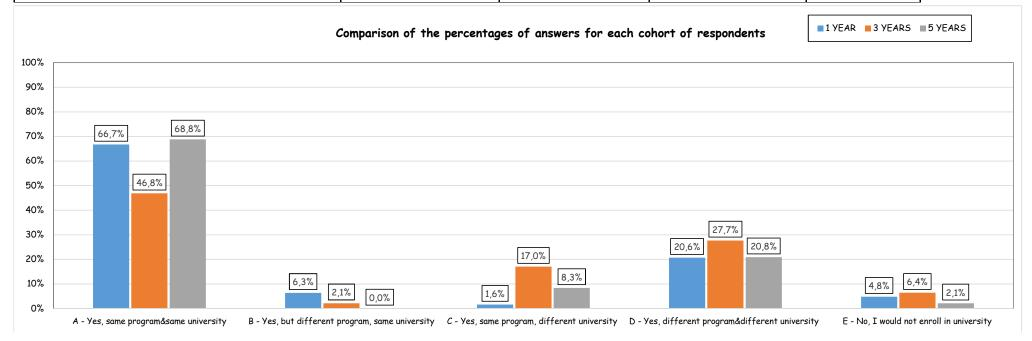
^{(*):} The report includes graduates who have not continued their studies at Bocconi.

Economics and Management of Innovation and Technology

Evalution results

1) If you could go back, would you enroll in university again?

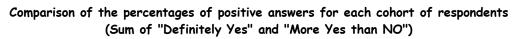
	1 year survey		3	years surv	rey	5	years surv	ears survey		otal	
			2023			2023			2023		
	2024	edition	edition	2024	edition	edition	2024	edition	edition		
	a.v.	%	%	a.v.	%	%	a.v.	%	%	a.v.	%
A - Yes, in the same program and at the same university	42	66,7%	70,7%	22	46,8%	71,2%	33	68,8%	61,3%	97	61,4%
B - Yes, but in a different program at the same university	4	6,3%	16,0%	1	2,1%	11,9%	0	0,0%	16,1%	5	3,2%
C - Yes, in the same program but at a different university	1	1,6%	5,3%	8	17,0%	6,8%	4	8,3%	6,5%	13	8,2%
D - Yes, but in a different program at a different university	13	20,6%	8,0%	13	27,7%	10,2%	10	20,8%	12,9%	36	22,8%
E - No, I would not enroll in university	3	4,8%	0,0%	3	6,4%	0,0%	1	2,1%	3,2%	7	4,4%
Total answers	63	100%	100%	47	100%	100%	48	100%	100%	158	100%
NR	1			0			0			1	

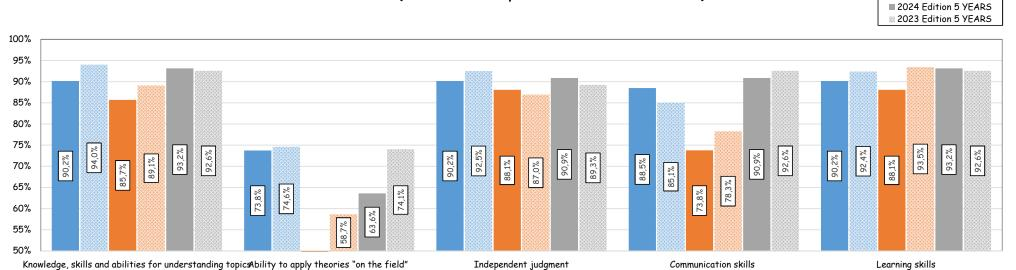


Economics and Management of Innovation and Technology

2) Level of satisfaction regarding the education received for:

Answers	Definit	ely yes	More yes	s than no	More no	than yes	Defini	tely no	То	tal	n.r.
Item	a.v.	%	a.v.	%	a.v.	%	a.v.	%	a.v.	%	
A - Knowledge, skills and abilities for understanding topics analyzed during your study							_				
program	75	51,0	57	38,8	14	9,5	1	0,7	147	100,0	12
B - Ability to apply theories learned during your studies "on the field"	32	21,8	60	40,8	49	33,3	6	4,1	147	100,0	12
C - Independent judgment (in the area of issues analyzed during your study program, ability to form your own opinion and, if necessary, make independent decisions)	78	53,1	54	36,7	13	8,8	2	1,4	147	100,0	12
D - Communication skills (both written and oral) on topics related to the program attended .	60	40,8	65	44,2	17	11,6	5	3,4	147	100,0	12
E - Learning skills (or skills for acquiring new information and expertise by using a good							_				
study method or planning skills, etc.)	82	55,8	51	34,7	11	7,5	3	2,0	147	100,0	12





■ 2024 Edition 1 YEAR ■ 2023 Edition 1 YEAR

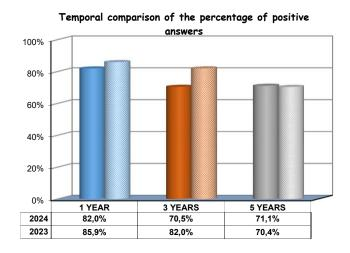
2024 Edition 3 YEARS

2023 Edition 3 YEARS

Economics and Management of Innovation and Technology

3) Do you think that your current job is consistent with your studies?

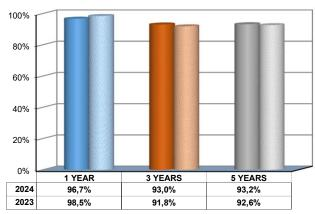
Years after graduation 1 5 Total % % % % a.v. a.v. a.v. a.v. YES 50 82,0% 31 70,5% 32 71,1% 113 75,3% NO 11 18,0% 13 29,5% 13 28,9% 37 24,7% Total answers 61 44 100% 45 100% 150 100% 100% NR 3 3 3 9



4. Is your degree useful in your work?

	Years after graduation							
	1			3	5		Totale	
	a.v.	%	a.v.	%	a.v.	%	a.v.	%
A - Yes, it's a requirement by law	7	11,5%	0	0,0%	1	2,3%	8	5,4%
B - It's not required by law, but it is								
necessary	14	23,0%	11	25,6%	14	31,8%	39	26,4%
C - It's not required by law, but it's useful	38	62,3%	29	67,4%	26	59,1%	93	62,8%
D - It's not required by law and it's not								
useful in other ways	2	3,3%	3	7,0%	3	6,8%	8	5,4%
Total answers	61	100%	43	100%	44	100%	148	100%
NR	3		4		4		11	

Temporal comparison of the percentage of answers A+B+C



Economics and Management of Innovation and Technology

5) Do you use the knowledge, skills and abilities acquired at University?

	Years after graduation							
	1			3	5 T		Totale	
	a.v.	%	a.v.	%	a.v.	%	a.v.	%
A - Definitely yes	11	18,3%	7	16,3%	16	35,6%	34	23,0%
B - More yes than no	36	60,0%	25	58,1%	20	44,4%	81	54,7%
C - More no than yes	12	20,0%	11	25,6%	8	17,8%	31	20,9%
D - Definitely no	1	1,7%	0	0,0%	1	2,2%	2	1,4%
Total answers	60	100%	43	100%	45	100%	148	100%
NR	4		4		3		11	

6) If you completed an internship during your study program, did the experience facilitate placement in the job market?*

a.v.	%	%
12		
42	71,2%	65,2%
9	15,3%	24,2%
5	8,5%	6,1%
0	0,0%	1,5%
3	5,1%	3,0%
59	100%	100%
5		
	9 5 0 3 59	5 8,5% 0 0,0% 3 5,1% 59 100%

7) If you studied abroad, did the experience facilitate placement in the job market?*

	2024	Edition	2023 Edition		
	a.v.	%	%		
A - Definitely yes	28	49,1%	44,8%		
B - More yes than no	10	17,5%	26,9%		
C - More no than yes	3	5,3%	1,5%		
D - Definitely no	1	1,8%	1,5%		
E - I did not study abroad	15	26,3%	25,4%		
Total answers	57	100%	100%		
NR	7				

^{(*):} The percentages shown in the histograms are calculated excluding the students who declared not to have carried out this activity.

Temporal comparison of the percentages of positive answers (Sum of "Definitely Yes" and "More Yes than NO")

