

SURVEY ON GRADUATES SATISFACTION AT 1, 3, 5 YEARS AFTER GRADUATION - 2024 EDITION

BACHELOR IN

ECONOMICS, MANAGEMENT AND COMPUTER SCIENCE



INTRODUCTION

This statistical report summarizes the opinions expressed by graduates in response to satisfaction surveys carried out 1, 3 and 5 years after graduation.

The data reported refer to graduates who completed the Degree Program in the years 2022, 2020 and 2018, respectively, and who did not continue their studies at Bocconi.

In particular, the opinions gathered concern:

- satisfaction with the Program and the set of knowledge and skills acquired at the end of it;
- the perception of the usefulness of the Program for the performance of one's job;
- impressions of the contribution provided by internship and study experiences abroad (if applicable) for the job placement.

Survey on graduates satisfaction at 1, 3, 5 years after graduation - 2024 Edition (reference cohorts: 1 year - year 2022, 3 years - year 2020, 5 years - year 2018)

Economics, Management and Computer Science

General info about the respondents

1) Respondents distribution		2024 Edition						
	Resp	ondents	Graduates	% Redemption*	% Redemption*			
	a.v.	%	a.v.	%	%			
1 year	37	56,9%	63	58,7%	50,9%			
3 years	28	43,1%	52	53,8%	34,3%			
5 years								
Total answers	65	100%	115	56,5%	44,6%			

2) Are you continuing your studies in another University?	1 year survey		3	years surv	vey	5 years survey			Total		
	2024	edition	2023 edition	2024	edition	2023 edition	2024	edition	2023 edition		
	a.v.	%	%	a.v.	%	%	a.v.	%	%	a.v.	%
A - YES, a program lasting less than 9 months	0	0,0%	0,0%	1	3,6%	0,0%				1	1,5%
B - YES, a program lasting 9 months or more	29	78,4%	75,9%	24	85,7%	100,0%				53	81,5%
C - No	8	21,6%	24,1%	3	10,7%	0,0%				11	16,9%
Total answers	37	100%	100%	28	100%	100%				65	100%

(In case of answer B to question 2)

3) What kind of Program are you attending?		1 year survey			3 years survey			5 years survey			otal
	2024 edition 2023 2024 edition edition		2024	edition	2023 edition						
	a.v.	%	%	a.v.	%	%	a.v.	%	%	a.v.	%
PhD	0	0,0%	0,0%	0	0,0%	0,0%				0	0,0%
Master of Science	27	93,1%	90,9%	1	4,2%	66,7%				28	52,8%
Bachelor of Science	0	0,0%	0,0%	21	87,5%	0,0%				21	39,6%
Specialized Master	2	6,9%	4,5%	0	0,0%	33,3%				2	3,8%
Professional Specialist Program	0	0,0%	4,5%	2	8,3%	0,0%				2	3,8%
Other	0	0,0%	0,0%	0	0,0%	0,0%				0	0,0%
Total answers	29	100%	100%	24	100%	100%				53	100%

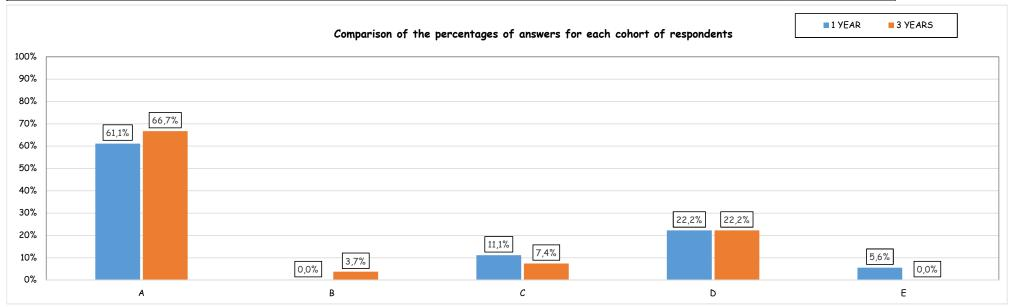
^{(*):} Only graduates who have not continued their studies at Bocconi are considered.

Economics, Management and Computer Science

Evalution results

1) If you could go back, would you enroll in university again?

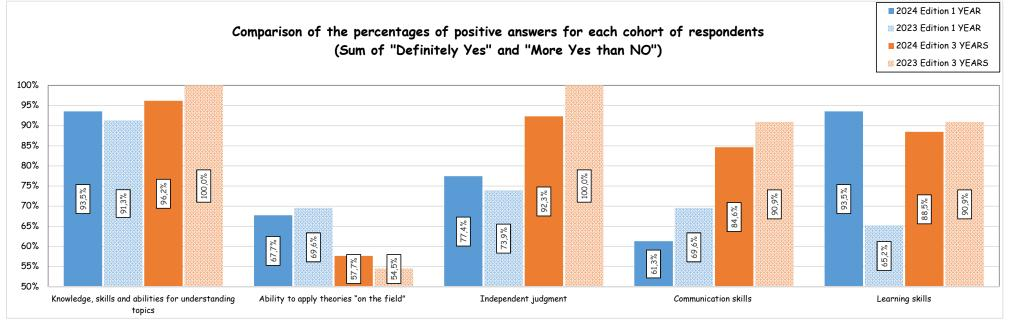
	1 year survey		3	years surv	rey	5	years sur	vey	Total		
	2024	edition	2023 edition	2024	edition	2023 edition	2024	edition	2023 edition		
	a.v.	%	%	a.v.	%	%	a.v.	%	%	a.v.	%
A - YES, in the same program and at the same university	22	61,1%	63,0%	18	66,7%	83,3%				40	63,5%
B - YES, but in a different program at the same university	0	0,0%	0,0%	1	3,7%	0,0%				1	1,6%
C - YES, in the same program but at a different university	4	11,1%	14,8%	2	7,4%	8,3%				6	9,5%
D - YES, but in a different program at a different university	8	22,2%	18,5%	6	22,2%	8,3%				14	22,2%
E - NO, I would not enroll in university	2	5,6%	3,7%	0	0,0%	0,0%				2	3,2%
Total answers	36	100%	100%	27	100%	100%				63	100%
NR	1			1						2	



Economics, Management and Computer Science

2) Level of satisfaction regarding the education received for:

Answers	Definite	Definitely yes		More yes than no		More no than yes		Definitely no		Total	
Item	a.v.	%	a.v.	%	a.v.	%	a.v.	%	a.v.	%	a.v.
A - Knowledge, skills and abilities for understanding topics analyzed during your study											
program	36	63,2	18	31,6	2	3,5	1	1,8	57	100,0	8
B - Ability to apply theories learned during your studies "on the field"	11	19,3	25	43,9	16	28,1	5	8,8	57	100,0	8
C - Independent judgment (in the area of issues analyzed during your study program,											
ability to form your own opinion and, if necessary, make independent decisions)	26	45,6	22	38,6	8	14,0	1	1,8	57	100,0	8
D - Communication skills (both written and oral) on topics related to the program											
attended.	18	31,6	23	40,4	12	21,1	4	7,0	57	100,0	8
E - Learning skills (or skills for acquiring new information and expertise by using a good											
study method or planning skills, etc.)	29	50,9	23	40,4	3	5,3	2	3,5	57	100,0	8



Economics, Management and Computer Science

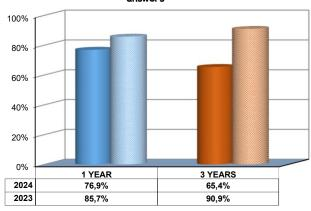
3) Do you think that your current job is consistent with your studies?

Years after graduation Total a.v. a.v. a.v. a.v. YES 27 10 76,9% 17 65,4% 69,2% NO 3 23,1% 34,6% 12 30,8% Total answers 100% 26 100% 39 100% 13 NR 2 24 26

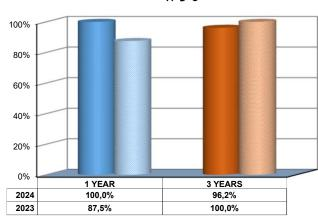
4. Is your degree useful in your work?

Years after graduation 5 Totale % % a.v. a.v. a.v. a.v. A - Yes, it's a requirement by law 7,1% 15,4% 12,5% B - It's not required by law, but it is 7 50,0% necessary 30,8% 15 37,5% C - It's not required by law, but it's useful 42,9% 50,0% 6 13 19 47,5% D - It's not required by law and it's not useful in other ways 3,8% 0 0,0% 1 1 2,5% Total answers 14 100% 26 100% 40 100% NR 23 2 25

Temporal comparison of the percentages of positive answers



Temporal comparison of the percentage of answers A+B+C



Economics, Management and Computer Science

5) Do you use the knowledge, skills and abilities acquired at University?

Years after graduation 5 Totale % % a.v. a.v. a.v. a.v. A - Definitely yes 3 21.4% 10 38.5% 13 32,5% B - More yes than no 8 57,1% 7 26,9% 15 37,5% C - More no than yes 3 21.4% 12 30.0% 9 34,6% D - Definitely no 0 0.0% 0 0,0% 0 0,0% Total answers 14 100% 26 100% 40 100% NR 23 2 25

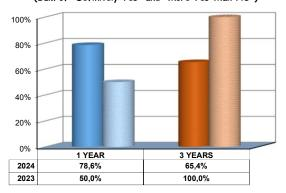
6) If you completed an internship during your study program, did the experience facilitate placement in the job market?*

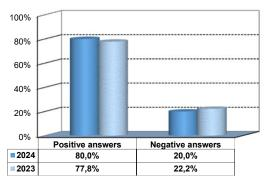
	2024	Edition	2023 Edition
	a.v.	%	%
A - Definitely yes	5	35,7%	26,7%
B - More yes than no	3	21,4%	20,0%
C - More no than yes	2	14,3%	13,3%
D - Definitely no	0	0,0%	0,0%
E - I did not complete an internship			
during my study program	4	28,6%	40,0%
Total answers	14	100%	100%
NR	23		

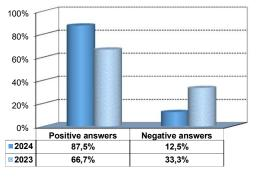
7) If you studied abroad, did the experience facilitate placement in the job market?*

	2024	2024 Edition		
	v.a.	%	%	
A - Definitely yes	5	35,7%	14,3%	
B - More yes than no	2	14,3%	14,3%	
C - More no than yes	1	7,1%	14,3%	
D - Definitely no	0	0,0%	0,0%	
E - I did not study abroad	6	42,9%	57,1%	
Total answers	14	100%	100%	
NR	23			

Temporal comparison of the percentages of positive answers (Sum of "Definitely Yes" and "More Yes than NO")







^{(*):} Question submitted only to graduates one year after graduation. The percentages shown in the histograms are calculated excluding the students who declared not to have carried out this activity.