

EVALUATION OF THE DEGREE PROGRAM AND THE UNIVERSITY EXPERIENCE

MASTER OF SCIENCE IN

ECONOMIA E LEGISLAZIONE PER L'IMPRESA

a.y. 2022-2023

SURVEY PERIOD: JULY 2023 - APRIL 2024

N° QUESTIONNAIRES PROCESSED: 75

N° OF GRADUATE STUDENTS: 76

RESPONSE RATE: 98,7%



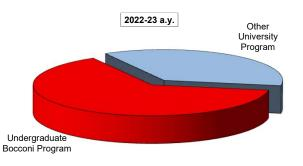
EVALUATION OF UNIVERSITY EXPERIENCE

Economia e legislazione per l'impresa

General information

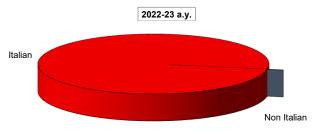
Undergraduate Career

Answers		%	%
	a.v.	2022-23	2021-22
Undergraduate Bocconi Program	48	64,0	71,1
Other University Program	27	36,0	28,9
Total	75	100,0	100,0
NA	0		



Nationality

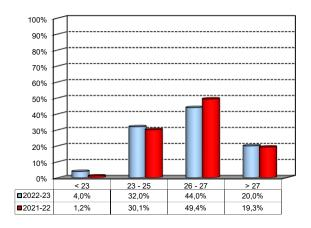
Answers		%	%
	a.v.	2022-23	2021-22
Italian	75	100,0%	100,0%
Non Italian	0	0,0%	0,0%
Total	75	100%	100%
NA	3		



Average mark of the exams passed:

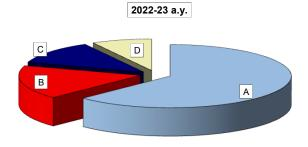
(approximate average expressed in 30/30)

Answers	a.v.	%
meno di 23	3	4,0%
23-25	24	32,0%
26-27	33	44,0%
maggiore di 27	15	20,0%
Total	75	100%
NA	0	



How many of the courses included in your curriculum did you attend regularly?

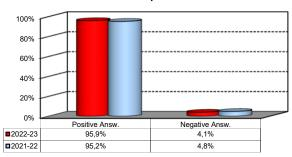
Answers		%	%
	a.v.	2022-23	2021-22
A - More than 75%	47	62,7	78,3
B - Between 50 and 75%	13	17,3	14,5
C - Between 25 and 50%	9	12,0	3,6
D - Less thanl 25%	6	8,0	3,6
Total	75	100,0	100,0
NA	0		



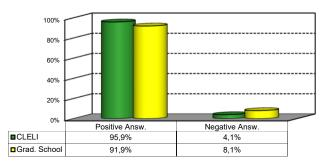
1) On the whole, do you think that the MSc program you attended at Bocconi enabled in-depth study of topics in both a theoretical and a practical sense?

Answers	T	otal
	a.v.	%
A - Definitely YES	43	58,1%
B - More YES than NO	28	37,8%
C - More NO than YES	3	4,1%
D - Definitely NO	0	0,0%
Total	74	100%
NA	1	

Over time comparison



Comparison with the overall School data

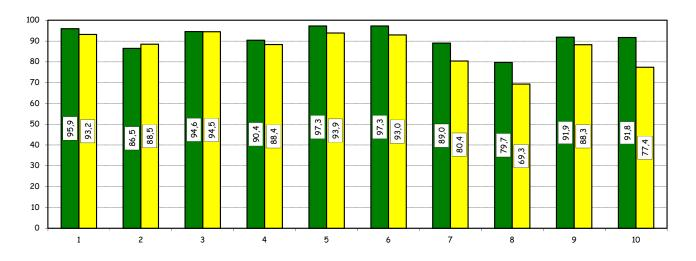


2) Do you think that your course of study at Bocconi has contributed to the development of the following skills?

Item	Definit	ely YES		ES than IO		NO than ES	Definit	ely NO	Т	otal	n.a.
Soft Skill	a.v.	%	a.v.	%	a.v.	%	a.v.	%	a.v.	%	a.v.
1 Ability to work in team	47	63,5	24	32,4	3	4,1	0	0,0	74	100,0	1
2 Interpersonal skills	41	55,4	23	31,1	9	12,2	1	1,4	74	100,0	1
3 Organizational skills	55	74,3	15	20,3	4	5,4	0	0,0	74	100,0	1
4 Critical thinking skills	44	60,3	22	30,1	5	6,8	2	2,7	73	100,0	2
Ability to analyze and select											
5 information	49	66,2	23	31,1	2	2,7	0	0,0	74	100,0	1
6 Problem-solving ability	47	63,5	25	33,8	2	2,7	0	0,0	74	100,0	1
7 Written communication skills	33	45,2	32	43,8	6	8,2	2	2,7	73	100,0	2
8 Verbal communication skills	32	43,2	27	36,5	12	16,2	3	4,1	74	100,0	1
9 Ability to cope with stress	55	74,3	13	17,6	4	5,4	2	2,7	74	100,0	1
10 Entrepreneurial spirit	38	52,1	29	39,7	5	6,8	1	1,4	73	100,0	2

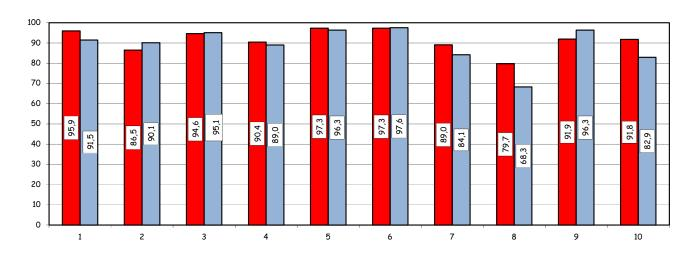
Positive answers (%): comparison with the overall School data





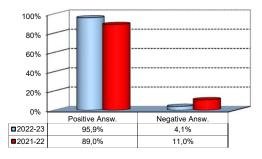
Positive answers (%):
Over time comparison





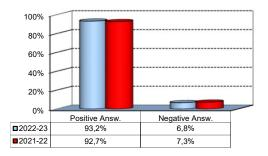
3) Do you think that teaching activities in the MSc program were structured in an active manner (frequent use of teamwork, case studies, assignments, etc.)?

Anwers	a.v.	%	
A - Definitely YES	34	45,9%	
B - More YES than NO	37	50,0%	
C - More NO than YES	3	4,1%	
D - Definitely NO	0	0,0%	
Total	74	100%	
NA	1		



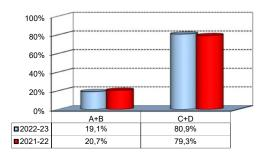
4) Do you think that the courses in your curriculum were adequately coordinated with each other?

Anwers	a.v.	%
A - Definitely YES	40	54,1%
B - More YES than NO	29	39,2%
C - More NO than YES	5	6,8%
D - Definitely NO	0	0,0%
Total	74	100%
NA	1	



5) During the MSc program, did you notice any unnecessary overlaps or repetitions of subjects and content with what you studied during your undergraduate program?

Anwers	a.v.	%
A-Very often	1	2,1%
B-Often	8	17,0%
C-Hardly ever	31	66,0%
D-Never	7	14,9%
Total	47	100%
NA	28	

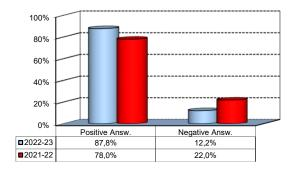


Please select the course or courses in the MSc program in which you encountered overlaps or unnecessary repetitions (multiple answers admitted)

Course	a.v.	%
ANALISI STRATEGICHE E VALUTAZIONI FINANZIARIE - FINANZA AZIENDALE	7	28,0%
LINGUA SPAGNOLA - SPAGNOLO (II LINGUA)	3	12,0%
MODELLI FINANZIARI PER LA VALUTAZIONE - MATEMATICA - MODULO 2		
(APPLICATA)	2	8,0%
Other	13	52,0%
TOTAL	25	100,0%

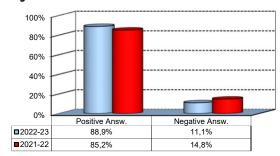
6) Do you think that the overall study load was compatible with the length of the program?

Anwers	a.v.	%
A - Definitely YES	24	32,4%
B - More YES than NO	41	55,4%
C - More NO than YES	6	8,1%
D - Definitely NO	3	4,1%
Total	74	100%
NA	1	



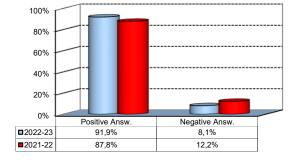
7) Was the coordination of the study program appropriately managed by the Program Director?

Anwers	a.v.	%	
A - Definitely YES	29	40,3%	
B - More YES than NO	35	48,6%	
C - More NO than YES	7	9,7%	
D - Definitely NO	1	1,4%	
Total	72	100%	
NA	3		



8) On the whole, were the classroom climate and relationships with your classmates positive and able to enrich your personal experience?

Anwers	a.v.	%
A - Definitely YES	41	55,4%
B - More YES than NO	27	36,5%
C - More NO than YES	6	8,1%
D - Definitely NO	0	0,0%
Total	74	100%
NA	1	

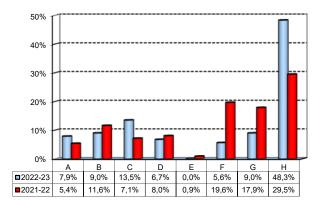


Extracurricular Activities

1) Which of the following extracurricular activities did you attend during your study program?

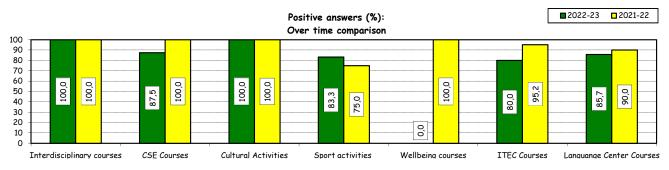
(multiple answers admitted)

Anwers	a.v.	%
A - Interdisciplinary courses ("Sapere a tutto campo")	7	7,9%
B - Counseling and Self-Empowerment courses CSE	8	9,0%
C - Cultural Activities (visit museums, concerts,		
theatre and cinema, various issues)	12	13,5%
D - Sport activities	6	6,7%
E - Wellbeing courses	0	0,0%
F - Courses offered by ITEC	5	5,6%
G - Courses offered by Language Center	8	9,0%
H - None	43	48,3%
Total	89	100%
NA	0	



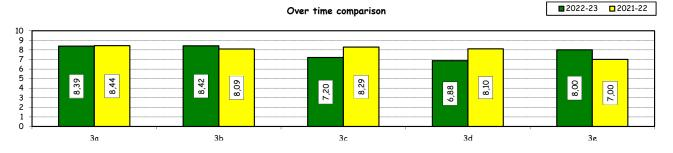
2) Do you think that the activities you took part in contributed to your cultural/educational enrichment?

	Definit	ely YES	More YES than NO		More NO than YES		Definitely NO		Total		NA	
	a.v.	%	a.v.	%	a.v.	%	a.v.	%	a.v.	%	a.v.	
A - Interdisciplinary courses	3	42,9	4	57,1	0	0,0	0	0,0	7	100,0	0	
B - CSE courses	3	37,5	4	50,0	1	12,5	0	0,0	8	100,0	0	
C - Cultural Activities	6	50,0	6	50,0	0	0,0	0	0,0	12	100,0	0	
D - Sport activities	2	33,3	3	50,0	1	16,7	0	0,0	6	100,0	0	
E - Wellbeing courses	0	0,0	0	0,0	0	0,0	0	0,0	0	0,0	0	
F - ITEC courses	4	80,0	0	0,0	1	20,0	0	0,0	5	100,0	0	
G -Language Center courses	4	57,1	2	28,6	1	14,3	0	0,0	7	100,0	1	



How would you evaluate:

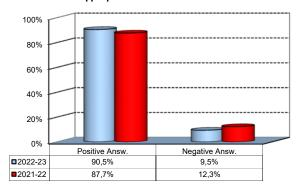
	Neg	ative					Pos	itive			
Answers	1-	-2	3-4	4-5	6-	7-8	9-	10	То	tal	NA
Item	a.v.	%	a.v.	%	a.v.	%	a.v.	%	a.v.	%	
3a) The range and interest of programmes offered	0	0,0	1	3,2	13	41,9	17	54,8	31	100,0	1
3b) The support you received from the Campus Life Office	0	0,0	2	6,5	11	35,5	18	58,1	31	100,0	1
3c) The support you received from ITEC	0	0,0	1	20,0	3	60,0	1	20,0	5	100,0	0
3d) The support you received from Language Center	0	0,0	2	25,0	4	50,0	2	25,0	8	100,0	0
3e) The support you received from Bocconi Sport Team	0	0,0	1	20,0	2	40,0	2	40,0	5	100,0	1



Degree Thesis

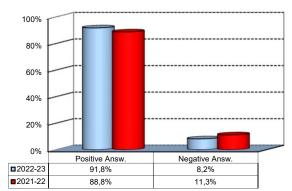
1) Do you think that the supervision and the assistance for preparing for your thesis were appropriate?

Anwers	a.v.	%
A - Definitely YES	43	58,1%
B - More YES than NO	24	32,4%
C - More NO than YES	5	6,8%
D - Definitely NO	2	2,7%
Total	74	100%
NA	1	



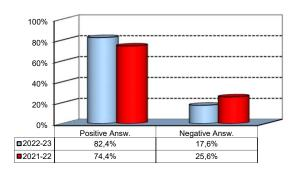
2) Do you think that the facilities provided by the University (library, computer labs) adequately supported preparation for your thesis?

Anwers	a.v.	%
A - Definitely YES	35	47,9%
B - More YES than NO	32	43,8%
C - More NO than YES	5	6,8%
D - Definitely NO	1	1,4%
Total	73	100%
NA	2	



3) Do you think that your thesis was a useful experience for completing your education and a way to verify your planning and writing skills?

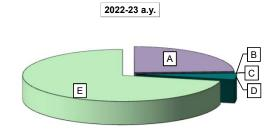
Anwers	a.v.	%
A - Definitely YES	33	44,6%
B - More YES than NO	28	37,8%
C - More NO than YES	10	13,5%
D - Definitely NO	3	4,1%
Total	74	100%
NA	1	



Experience Of Studying Abroad

1) Please select the program you participated in:

Answers		%	%
	a.v.	2022-23	2021-22
A - Exchange	18	24,3	30,5
B - CEMS-MIM	0	0,0	0,0
C- Double Degree	0	0,0	1,2
D - Free-Mover	3	4,1	3,7
E- None	53	71,6	64,6
Total	74	100,0	100,0
NA	1		

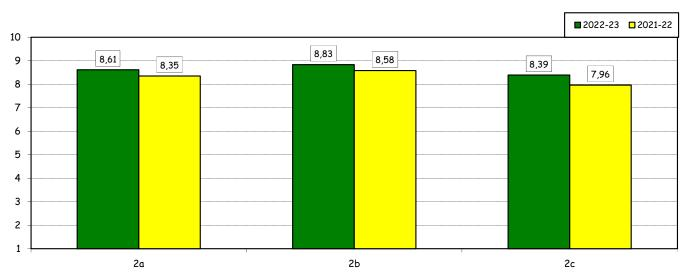


How would you evaluate:

(only A, B, C or E answers to item no.1)

	Neg	ative					Pos	itive]		
Answers	1	-2	3-	4-5	6-	7-8	9-	10	Total		N.A.
Item	a.v.	%	a.v.	%	a.v.	%	a.v.	%	a.v.	%	a.v.
2a) Quality and completeness											
of information provided											
through: 'International Week',	•								4.0	400.0	
emails, brochures,	0	0,0	0	0,0	9	50,0	9	50,0	18	100,0	0
International Relations Service											
web page.											
2b) The range and interest of	0	0.0	_	0.0	,	1/ 7	15	02.2	10	100.0	
programs offered.	0	0,0	0	0,0	3	16,7	15	83,3	18	100,0	0
2c) The support you received											
from Bocconi International	0	0,0	2	11,1	4	22,2	12	66,7	18	100,0	О
Relations.											

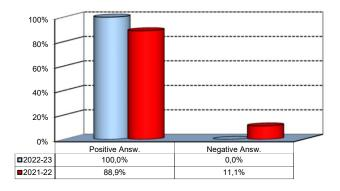
Over time comparison



Experience Of Studying Abroad

3) Would you positively evaluate this experience?

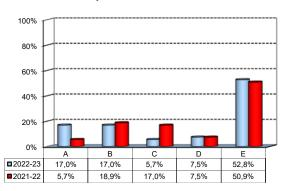
Answers	v.a.	%
A - Definitely YES	18	85,7%
B - More YES than NO	3	14,3%
C - More NO than YES	0	0,0%
D - Definitely NO	0	0,0%
Total	21	100%
NA	0	



(In case of answer "E" to item no.1)

4) Please indicate why you did not attend a period of study abroad (select all relevant reasons):

Answers	a.v.	%
A-Lack of interest in this kind of experience	9	17,0%
B-Absence of the requirements needed for		
participation in the program selected	9	17,0%
C-Rejection of your application	3	5,7%
D-Lack of time during the period of study	4	7,5%
E-Other (personal, family, organizational reasons,		
etc.)	28	52,8%
Total	53	100%
NA	0	



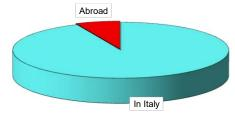
Internship Activities

1)Which activity recognized in your curriculum did you complete during the MSc program?

Answers		%	%
	a.v.	2022-23	2021-22
A - Internship/Other job experience	75	100,0	98,8
B - Alternative Activity^	0	0,0	1,2
Total	75	100,0	100,0
NA	0		

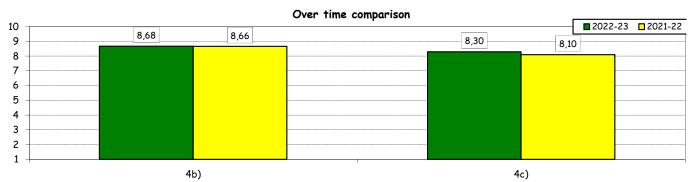
3) Where did you complete the internship recognized by the Bachelor program?

Answers		%	%
	a.v.	2022-23	2021-22
In Italy	70	93,3%	97,5%
Abroad	5	6,7%	2,5%
Total	75	100%	100%
NA	0		



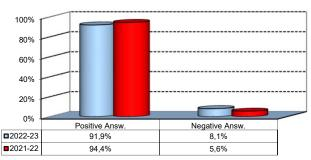
How would you evaluate:

	Neg	ative		Positive					Positive						
Answers	1.	-2	3-4-5		6-7-8		9-10		Total		N.A.				
Item	a.v.	%	a.v.	%	a.v.	%	a.v.	%	a.v.	%	a.v.				
4a) The number and variety of	0	0.0	1	1,6	23	37,1	38	61.3	62	100,0	13				
opportunities offered.	0	0,0	0,0	0,0	0,0	0,0	1	1,0	23	37,1	36	01,3	02	100,0	13
4b) The support you received	1	1 4	4	4.4	22	36.1	34	55.7	61	100,0	14				
from the Internship Office.	1	1,6	4	6,6		30,1	34	55,7	01	100,0	14				



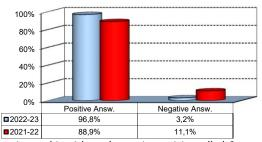
5) Would you positively evaluate this experience?

Answers	a.v.	%
A - Definitely YES	37	59,7%
B - More YES than NO	20	32,3%
C - More NO than YES	3	4,8%
D - Definitely NO	2	3,2%
Total	62	100%
NA	13	



6) Do you think that the qualifications you acquired while attending the MSc program were appropriate to perform this activity?

Answers	a.v.	%
A - Definitely YES	31	50,0%
B - More YES than NO	29	46,8%
C - More NO than YES	2	3,2%
D - Definitely NO	0	0,0%
Total	62	100%
NA	13	



^{^:}During the pandemic, students were given the opportunity to replace the mandatory internship with an alternative activity called Carreer Start Pack. It consists in an elective exam integrated with mandatory participation in the virtual career orientation path

General satisfaction and short-term plans

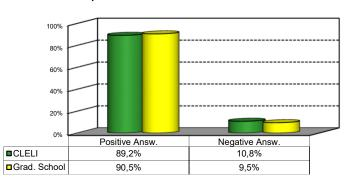
1) Are you satisfied overall with the study program you attended?

Answers	Total				
	a.v.	%			
A - Definitely YES	37	50,0%			
B - More YES than NO	29	39,2%			
C - More NO than YES	6	8,1%			
D - Definitely NO	2	2,7%			
Total	74	100%			
NA	1				

Over time comparison

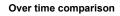
100% 80% 60% 40% 20% Positive Answ. Negative Answ. 10,8% 12021-22 92,6% 7,4%

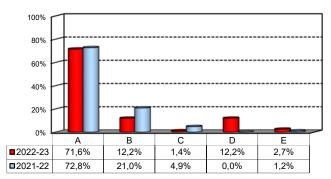
Comparison with the overall School data



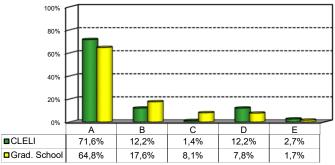
2a) If you could go back in time, would you enroll in the University again?

Answers	Ito	alian
	v.a.	%
A-YES, in the same program at this University	53	71,6%
B-YES, in another program at this University	9	12,2%
C-YES, in the same program but at another University	1	1,4%
D-YES, in another program at another University	9	12,2%
E-NO, I would not enrol in university anymore	2	2,7%
Total	74	100%
NA	1	





Comparison with the overall School data



General satisfaction and short-term plans

(In case of answer "B" to item no.2a)

2b) Which program would you enroll at this University?

MSc	a.v.	%
ACME	1	11,1%
AFC	4	44,4%
FIN	2	22,2%
CLELI	0	0,0%
ESS	0	0,0%
EMIT	2	22,2%
GIO	0	0,0%
IM	0	0,0%
M	0	0,0%
MM	0	0,0%
CYBER	0	0,0%
Total	9	100%
NA	0	

2c) Why would you make a different choice?

(In case of aswer "B", "C", "D" or "E" to item no.2a)

		%	%
Answers	a.v.	2022-23	2021-22
A - My interest has changed over time / I discovered that I have different			
attitudes	9	45,0%	42,1%
B -The MS program did not satisfy my expectations	3	15,0%	21,1%
C I would have preferred to attend the same MS program but taught in			
English	5	25,0%	26,3%
D - Other reasons	3	15,0%	10,5%
Total	20	100%	100%
NA	1		

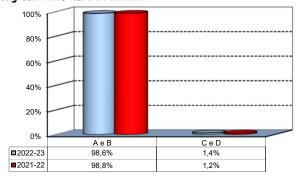
D- Other reasons:

avrei preferito dopo la triennale e nonostante l'ottima esperienza, fare un'esperienza all'estero di magistrale Avrei preferito fare la magistrale all'estero per arricchire di piu' il mio curriculum Lo stress riscontrato durante il periodo covid.

Infrastructure: Classrooms, Library And Facilities

1) What is your opinion about the classrooms where lessons and other teaching activities have been held?*

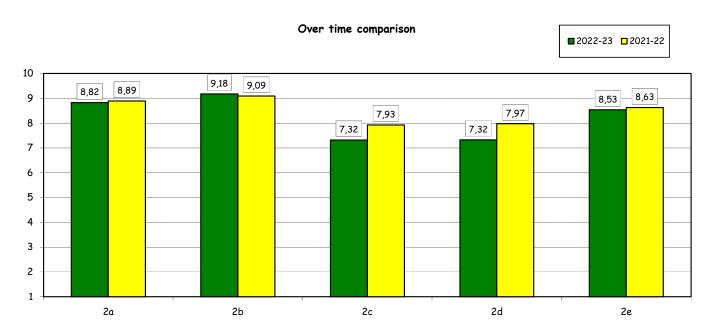
Answers	a.v.	%
A - Always or nearly always adequate	54	73,0%
B - Often adequate	19	25,7%
C - Rarely adequate	0	0,0%
D - Never adequate	1	1,4%
E - I did not use them	0	0,0%
Total	74	100%
NA	1	



2) How would you evaluate:

(In case of aswer "A", "B", "C" or "D" to item no.1)

	Neg	ative					Pos	itive				
Answers		1-2 3-4-		4-5	5 6-7-8		9-10		Total		NA	N.R.
Item	a.v.	%	a.v.	%	a.v.	%	a.v.	%	a.v.	%		
a) The adequacy of the audio and multimedia systems (e.g. instructor's computer, projectors, video players) installed in the classrooms.	0	0,0	2	2,7	21	28,4	51	68,9	74	100,0		1
b) The cleanliness of classrooms and of other common areas on campus (corridors, halls, study rooms).	0	0,0	2	2,7	11	14,9	61	82,4	74	100,0		1
c) The adequacy of the amount of areas/seats reserved to individual study in the University Library.	5	6,8	8	11,0	32	43,8	28	38,4	73	100,0	0	2
d) The adequacy of the amount of areas/seats reserved to individual study in other buildings on campus.	4	5,4	8	10,8	34	45,9	28	37,8	74	100,0	0	1
e) The clarity and adequacy of the signage system on campus.	0	0,0	2	2,7	27	37,0	44	60,3	73	100,0		2

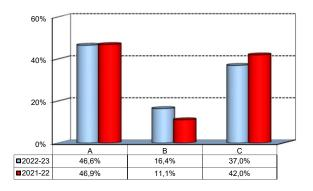


(*): the percentage shown on the graphs is calculated by excluding the responses of those who declare that they have not used the service.

Infrastructure: Classrooms, Library And Facilities

3) What is your overall opinion on the PC Labs and IT facilities provided by the University?

Answers	a.v.	%
A- Adequate in number	34	46,6%
B- Inadequate in number	12	16,4%
C- Never used	27	37,0%
Total	73	100%
NA	2	

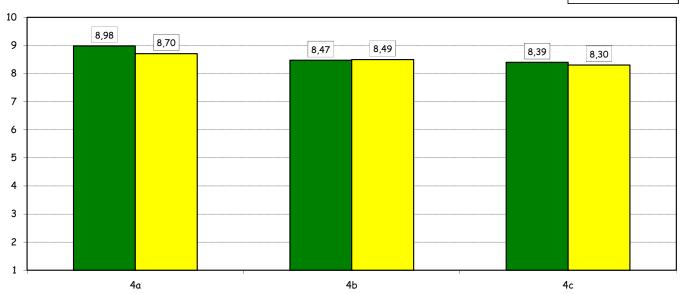


4) How do you evaluate:

	Negative 1-2		Negative				Pos		N.R.		
Answers			3-4-5		6-7-8		9-10			Total	
Item	a.v.	%	a.v.	%	a.v.	%	a.v.	%	a.v.	%	
a) The availability of technical staff supporting students (Tutors) in PC Labs.*	0	0,0	0	0,0	15	32,6	31	67,4	46	100,0	0
b)The convenience of the PC Labs' opening hours.*	0	0,0	2	4,4	21	46,7	22	48,9	45	100,0	1
c) The level of accessibility and usability of the University's IT services (Internet access points, Punto Blu, Virtual Punto Blu, wireless connection).	1	1,4	2	2,8	30	42,3	38	53,5	71	100,0	2

Over time comparison

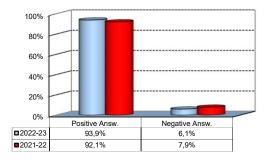




Infrastructure: Classrooms, Library And Facilities

5) What is your overall opinion on the Library's services, such as support for individual study?*

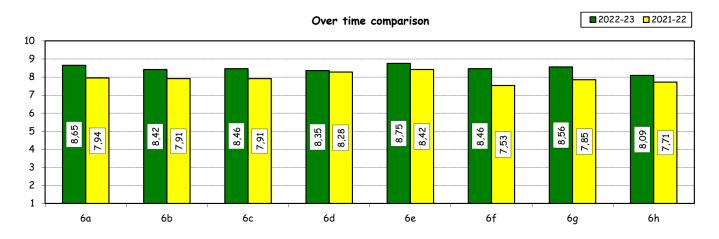
Answers	a.v.	%
A - Very Positive	30	41,1%
B - Quite positive	32	43,8%
C - Quite negative	4	5,5%
D - Very Negative	0	0,0%
E - Never used	7	9,6%
Total	73	100%
NA NA	2	



6) How would you evaluate:

(In case of aswer "A", "B", "C" or "D" to item no. 5)

	Negative						Pos	itive			
Answers	1-2		3-4-5		6-7-8		9-10		Total		N.A.
	a.v.	%	a.v.	%	a.v.	%	a.v.	%	a.v.	%	a.v.
a) The convenience of the Library's opening hours and access to its main services.	0	0,0	2	5,4	12	32,4	23	62,2	37	100,0	29
b) Range of subjects covered in hardcopy collections (books and journals) compared to your needs of study and research	0	0,0	2	5,6	16	44,4	18	50,0	36	100,0	30
c) The relevance and updating of online collections (e-books, e-journals, databases) compared to your needs of study and research	0	0,0	2	5,4	16	43,2	19	51,4	37	100,0	29
d) The ease of use of search tools available on the Library website	0	0,0	2	5,4	16	43,2	19	51,4	37	100,0	29
e) The assistance provided by the Library staff	0	0,0	1	2,8	13	36,1	22	61,1	36	100,0	30
f) Availability of documents (textbooks, articles, chapters, case studies, etc.) used in individual courses	0	0,0	1	2,7	14	37,8	22	59,5	37	100,0	29
g) The Library website as a source of information on the services offered and as a point of access for resources	0	0,0	2	5,6	16	44,4	18	50,0	36	100,0	30
h) The usefulness of workshops offered by the Library to understand how to use the resources available (catalogues, e-journals, databases, etc.)	1	2,9	1	2,9	18	52,9	14	41,2	34	100,0	32



(*): the percentage shown on the graphs is calculated by excluding the responses of those who declare that they have not used the service.